Working To Together Improving Bodyshop Profitability







Your BodyshopA Possible User



Working To Together Improving Bodyshop Profitability



Our latest addition to the Eye-Load software is the very Visual Graphic Dashboard

- 7 days
- 14 Days
- 1 Month
- 3 Month
- 6 Month
- 1 Year

- All the trends that are happening can all be seen in real time at any time – Calendar days or Workshop days
- Individual Bodyshop or Groups National or Regional
- Average Workshop hours sold per day Target 6hr +
- Cycle days what ever you wish to monitor
- What is the average time jobs sit in a resource?
 - Estimating
 - Paint
 - Panel
 - MET
 - Delivery



Working To Together Improving Bodyshop Profitability



- The Eye-Load Dashboard is designed to give you instant Visual data – to act upon! Proactive not Reactive
- Before the problem(s) turn into compromising your business reputation and having a cost implication attached.



Add or Edit Dashboards Show Instructions View Dashboard Add Widget

Load Charts Workshop Buffe

On Time Delivery

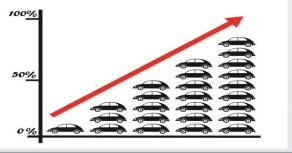
Demo Dashboard 🛭 🗶

Add new dashboard -

Your Capacity Load Chart is Unique and Powerful Gives so much information in a Visual **instant**

about Correct Technician Numbers and how far out your Capacity Resources are Loaded to

Best to see it at a presentation really -

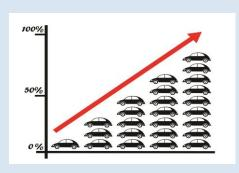


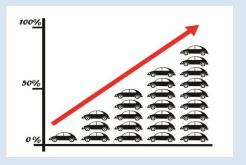


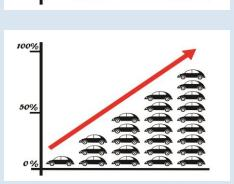
Bodyshop 1

Add or Edit Dashboards Load Chart Show Instructions View Dashboard Add Widget

Add new dashboard + Demo Dashboard 🔞 🗶 Multiple 100% 100% 100% **Bodyshop** owners can *50*% 50% 50% see all the capacity at all their sites from their 100% **Load Charts** in one page or more 50% 50% 50% **Decision**







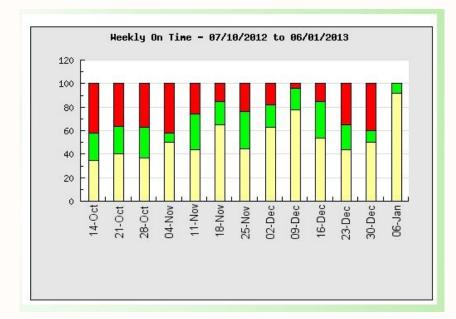
Decision
making on
Moving
Vehicles or
Technicians
is a quick as
you can look
at the Charts

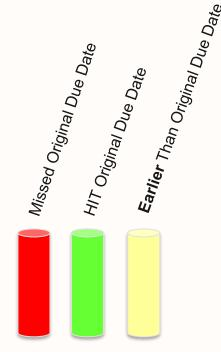
Working To Together Improving Bodyshop Profitability



- Your Bodyshop Specialist works with you, and your team needs to be strong at following the rules to get the results demonstrated here.
 - Lean Thinking and the Theory of Constraints gets you to the GOAL

 13 Weeks Performance

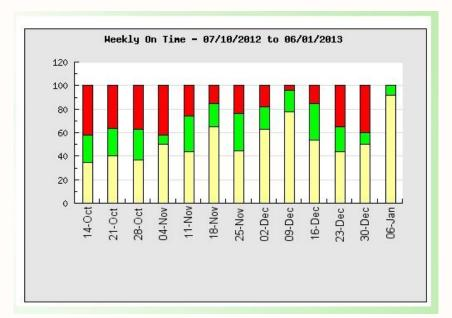


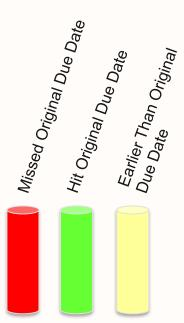


Working To Together Improving Bodyshop Profitability



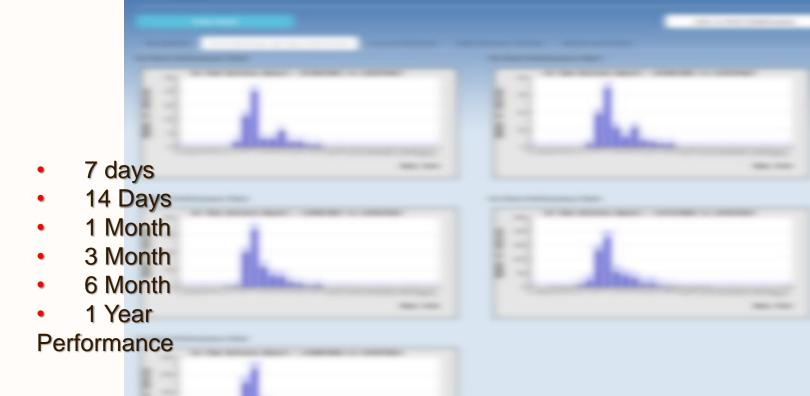
- Starting to see results after 13 weeks and working to the rules of Theory of Constraints
- You're looking at real data from an Eye-Load user meeting the original due date promise NOT the amended one





Working To Together Improving Bodyshop Profitability







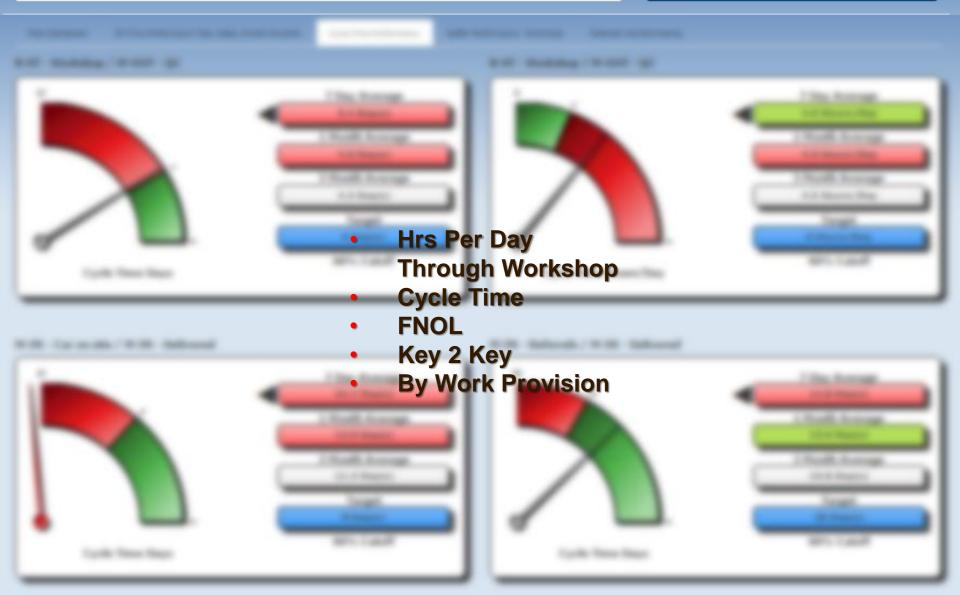
Add or Edit Dashboards

Show Instructions

View Dashboard

Load Chart

Add Widget





Add or Edit Dashboards

Load Chart

Show Instructions

View Dashboard

Add Widget

 The Workshop Live Report in all Locations

Working To Together Improving Bodyshop Profitability



The team at BC & Eye-Load share the view from the following statement "If you keep doing what you're doing, you'll keep getting the results you've been getting"

Albert Einstein

